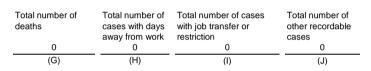
## OSHA's Form 300A (Rev. 01/2004) Summary of Work-Related Injuries and Illnesses

All establishments covered by Part 1904 must complete this Summary page, even if no injuries or illnesses occurred during the year. Remember to review the Log to verify that the entries are complete

Using the Log, count the individual entries you made for each category. Then write the totals below, making sure you've added the entries from every page of the log. If you had no cases write "0."

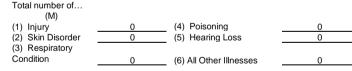
Employees former employees, and their representatives have the right to review the OSHA Form 300 in its entirety. They also have limited access to the OSHA Form 301 or its equivalent. See 29 CFR 1904.35, in OSHA's Recordkeeping rule, for further details on the access provisions for these forms.

## Number of Cases



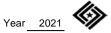
## Number of Days

Total number of days away from work	Total number of days of job transfer or restriction		
(K)	(L)		
Injury and Illness Types			



## Post this Summary page from February 1 to April 30 of the year following the year covered by the form.

Public reporting burden for this collection of information is estimated to average 50 minutes per response, including time to review the instruction, search and gather the data needed, and complete and review the collection of information. Persons are not required to respond to the collection of information unless it displays a currently valid OMB control number. If you have any comments about these estimates or any aspects of this data collection, contact: US Department of Labor, OSHA Office of Statistics, Room N-3644, 200 Constitution Ave, NW, Washington, DC 20210. Do not send the completed forms to its office.



U.S. Department of Labor Occupational Safety and Health Administration

Form approved OMB no. 1218-0176

Esta	blish	ment information					
	Your establishment name University of Washington, Boise						
	Street	500 West Fort St					
	City	Boise	State	ID	Zip		
		Colleges and Universities			_		
	Standa	ard Industrial Classification (SIC), if k	nown (e.g., SIC 3715)				
	North	American Industrial Classification (N		(6212)			
UR	North	American Industrial Classification (N.		0212)			
_			<u> </u>				
Emp	oloym	ent information					
	Annua	I average number of employees	73				
	Total k	nours worked by all employees last					
	year	Iours worked by an employees last	128,144				
Siar	here						
oigi							
	Know	ingly falsifying this document may	result in a fine.				
	I certif	y that I have examined this documen	t and that to the best of	my knowledge the entrie	es are true, accurate, and		
	compi	ele.					
		Margarat A. Shaphard		Chief of St	taff, Office of the President		
		Margaret A. Shepherd			Title		
		206 543-7262 (EH&S)					
		Telephone			Date		